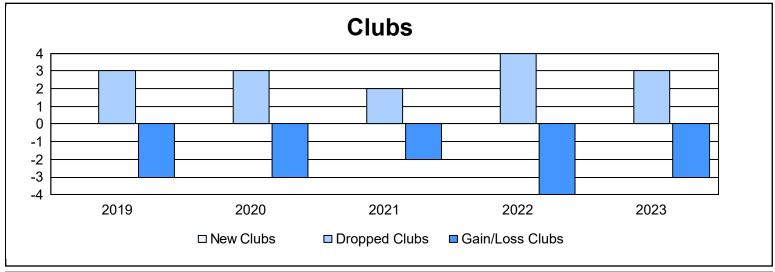
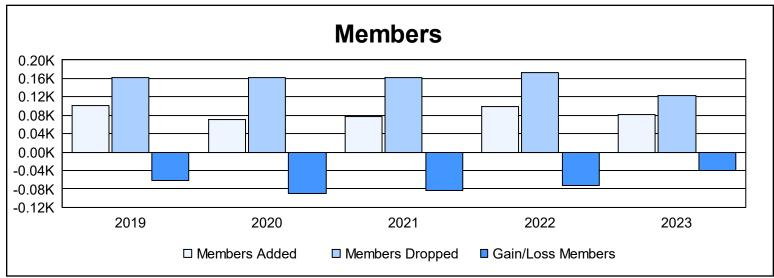
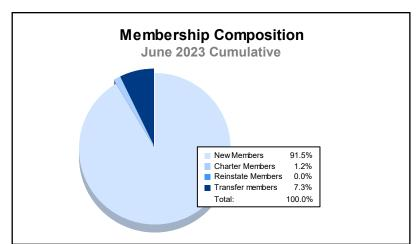
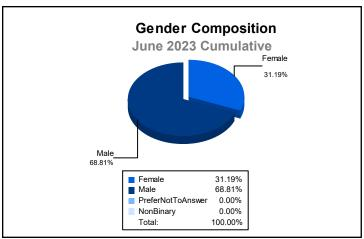
District 30 S As of June 2023 Cumulative

Year	New Clubs	Dropped Clubs	Gain/ Loss Clubs	New Members	Charter Members	Reinstate Members	Transfer Members	Total Member Added	Total Members Dropped	Gain/ Loss Members
2018-2019	0	3	-3	68	8	23	2	101	162	-61
2019-2020	0	3	-3	58	1	10	2	71	162	-91
2020-2021	0	2	-2	42	1	33	2	78	161	-83
2021-2022	0	4	-4	94	0	3	2	99	172	-73
2022-2023	0	3	-3	75	1	0	6	82	122	-40
Average	0	3	-3	67	2	14	3	86	156	-70









MBR0065 Page 2 of 2 3/6/2024 2:31:35PM